

HB2000GKBRP



At a glance

| LIFTING | |
|--------------------------|---|
| manual | × |
| Compact hydraulic system | × |
| Hydrobull pump | × |
| electric | ~ |

| DRIVING | | |
|-----------------|----------|--|
| manual | × | |
| Steering handle | × | |
| FaPo | × | |
| electric | ~ | |

| OPERATING FREQUENCY | |
|-------------------------------|----------|
| up to 10 times per month | × |
| up to 25 times per month | × |
| up to 100 times per month | × |
| more than 100 times per month | ~ |

| LIFTING CAPACITY WITH HORIZONTAL JIB | | | |
|--------------------------------------|--|---|--|
| @ | max. 2000 kg in front of the wheels | • | |
| 3 | 440 kg at 3125 mm in front of the wheels | ~ | |

ELECTRIC CRANES

with counterweight HB2000GKBRP



These original Elektrobull counterweight cranes with rear-mounted chassis and counterweight box can directly approach loads and machines. The battery electric lift with cable remote control allows the operator to lift or lower the load from any point on the crane. In addition, the Elektrobull is equipped with a battery electric drive. One person alone can comfortably move the machine even over longer distances.

LIFTING/LOWERING

Secured to a high-quality galvanised DIN safety swivel hook **electrically with the push of a button on the manual switch** or with the steering handle.

Driving

Sensitive adjustment with 2 KW **electric drive** with all necessary safety features.

JIB

Has 13 setting which can be easily selected via 2two separate galvanized jibs using a socket pin system.

In addition, the jibs are secured with a squeeze-out lock to prevent accidents due to unintentional falling out.

BRAKING

By releasing the steering handle or vertical or horizontal positions, the machine brakes automatically.

After the work is done, the machine can be parked safely by removing the key.

COUNTERWEIGHT

ATTENTION!

Only use with filled box! You can fill the box with steel plates yourself.



The empty counterweight box is supplied fitted on the crane and is removable.

On the right and left side are openings for attaching suitable lifting aids. After filling, these openings can be closed with the plastic caps supplied, so that no weight is lost. The counterweight box also has a lid for closing. The lid has a device that allows you to lock it with a customer-supplied padlock.

On request, we can fill the counterweight box for an additional charge. It is delivered as a separate package on a pallet and must be placed on the crane by you using suitable

OTHER

- Modern, protected design only from Hydrobull
- Delivery incl. inspection book and operating instructions
- German Product

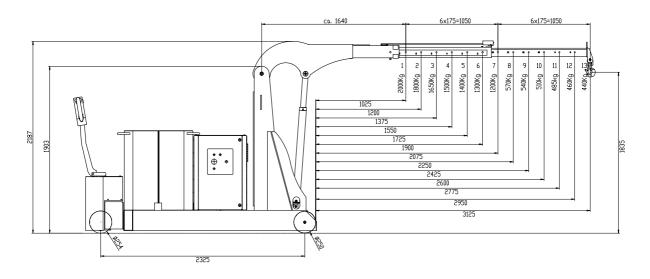
lifting equipment.

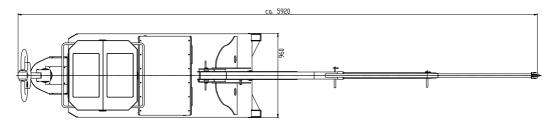
- Euronorm 2006/42/EC and DGUV68
- · 2 Year Warranty

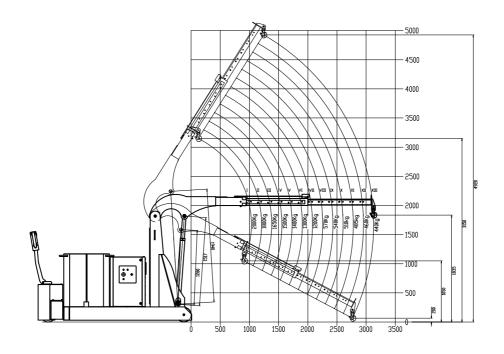
If you are interested in discovering further advantages and more detailed descriptions of the electric cranes, please refer to our **Technical Information Sheet 2**.



Technical Drawings HB2000GKBRP









Technical specifications HB2000GKBRP

| Jib | Lifting capacity/kg | Load with horizontal jib/mm | | Lift height*/mm | |
|----------|------------------------|--|--------------------------------|-----------------|------|
| Position | | in front of the hydraulic system approx. | in front of the wheels approx. | min. | max. |
| 1 | 2000 | 1075 | 1025 | 1050 | 3150 |
| 2 | 1800 | 1250 | 1200 | 980 | 3295 |
| 3 | 1650 | 1425 | 1375 | 910 | 3440 |
| 4 | 1500 | 1600 | 1550 | 840 | 3585 |
| 5 | 1400 | 1825 | 1725 | 770 | 3735 |
| 6 | 1300 | 1950 | 1900 | 700 | 3885 |
| 7 | 1200 | 2125 | 2075 | 625 | 4035 |
| 8 | 570 | 2300 | 2250 | 550 | 4185 |
| 9 | 540 | 2475 | 2425 | 480 | 3445 |
| 10 | 510 | 2650 | 2600 | 410 | 4485 |
| 11 | 485 | 2825 | 2775 | 340 | 4630 |
| 12 | 460 | 3000 | 2950 | 270 | 4775 |
| 13 | 440 | 3175 | 3125 | 200 | 4920 |

^{*} at hook mouth opening - please refer to the diagram for the reduced outreach

| OTHER DETAILS | | min. | max. |
|--|-----|------|---------|
| Jib length from to | | 1650 | 3750 |
| Length of wheelbase | mm | | 2400 |
| Length of chassis incl. wheels | mm | | 2700 |
| Length incl. inserted lowered jib Pos. 1 | mm | | 4500 |
| approx. aisle width for 90° turn | mm | | 3000 |
| Width of chassis external | mm | | 1000 |
| Width of chassis internal | mm | | - |
| Clearance height, jib horizontal | mm | | 2180 |
| Clearance height, jib lowered | mm | | 2000 |
| Clearance | mm | | _ |
| Hook length approx. | mm | | 330 |
| Ground clearance | mm | | 30 |
| Load wheel | mm | | 250 |
| Steering wheel | mm | | 254 |
| Slewing | | | - |
| Tare weight - for counterweight cranes incl. empty box | kg | | 1050 |
| Required filling weight for counterweight cranes** | kg | | 2000 |
| Batteries | Ah | | 2 x 180 |
| Charger - inbuilt | А | | 30 |
| ** Machine can only be used when installed | · ' | | |